
Week One: 'Minibeasts' theme

To all of our amazing Mount Street Infants and their families,
Here are a selection of activities from your teachers at Mount Street Infants. There are lots to choose from. Pick a few of your favourites and have fun.
You can email us at learning@mountstreeti.powys.sch.uk if you have any comments or want to let us know which activities you tried.
Missing you all Stay Safe
From all of the staff at Mount Street Infant School





Worm painting and Spider web craft from Ms Griffiths

Family Fun!

Here are some activity ideas for all members of the family to enjoy

Icy Insects!

Place small plastic toys such as insects, minibeasts, dinosaurs etc. into a

freeze-able container. Fill with water and leave overnight. Have fun removing them using tools, salt and warm water.









Spiderweb Tag

This game starts like any other game of tag, but it has an insectthemed twist.

Select a player as the spider, and all the rest of the family are flies. When the spider tags a fly, that fly then gets caught in the spider's web. The spider and caught fly hold hands and chase after more flies.

Each time a fly is caught, the handholding forms a larger web. Continue until only one player remains.

Worm Painting!

Simply cook some spaghetti, drain it and wait for it to cool. Dip it into paint and drag it across the paper. You can bounce, twirl and whirl the spaghetti to make wonderful patterns and shapes.

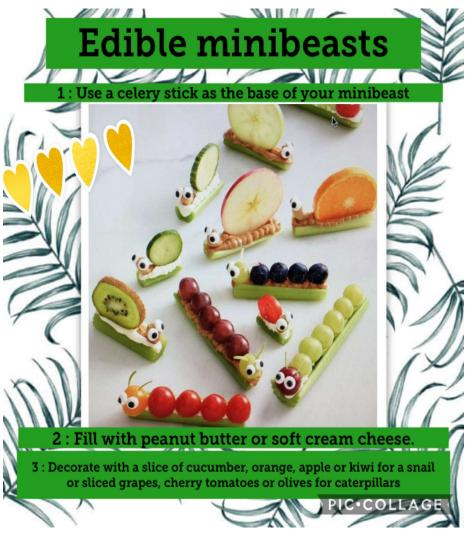


Spiderweb Craft

Staying on the Spider theme.....Collect some small sticks from the garden or on your daily walk. You can use, string, wool or twine to fix them together and weave a spider web!

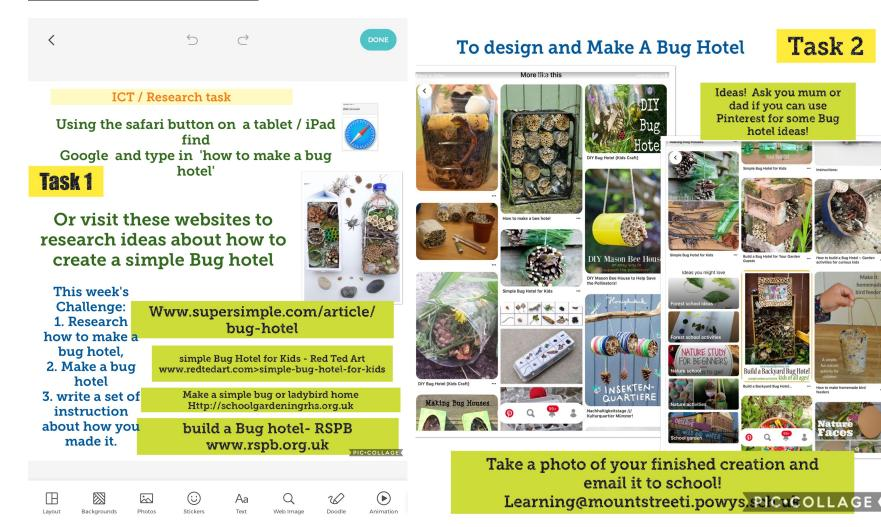






.....

Bug hotel building from Mrs Hyde



Write a set of Instructions 'How to Make a Bug Hotel'



You can do your work on paper and Mum or Dad could take a photo and email it to the School or You could do your work in JIT5 on Hwb and save it in your file

Younger pupils:

You could draw a sequence of pictures and add labels to show how to make your bug hotel.

Or you could take photos of the different stages

Older pupils:

When writing your instructions remember to follow include a:

A Title

You will need list Simple numbered instructions Draw or insert some pictures



Learning Challenge:

- 1. Research how to make a bug hotel
 - 2. Make a bug hotel
- 3. Write a set of instructions on how you made your bug hotel

These are the progressive skills that pupils will be covering in these challenges at their own level of learning.

Language and literacy

Writing:

I can draw pictures and make marks that make sense
I can copy and write words

I can talk about what I am going to write
I can write words, phrases and sentences
I can put my writing in the right order and use words: first, second, next, finally
I can use bossy verbs - e.g collect, put, pick, cut

I can write for different reasons e.g set of instructions
I can check and improve my writing to ensure it makes sense

ICT/ DCF

I can research how to make a simple bug hotel.
I can use a search engine to type in key words or a web address.
I can use titles, headings and images to locate the information I need.
I can apply my reading skills to locate the information I need.

STEM task

I can design and build my own bug hotel.
I can discuss the materials I am using.
I can make changes and improve my work.
I can evaluate my finished bug hotel and talk about what I like about it, what went
well and how I might change it if I were to build i PICOLLAGE

A Minibeast hunt from Mrs Coombs

Where to find minibeasts

Minibeasts live in all sorts of habitats. Many prefer dark, damp spots in gardens and woods, so this is a good place to start your hunt. Encourage children to use their best detective skills to track creatures down:


- Peek under large stones and logs to find woodland and millipedes.
- Peer into the cracks in tree bark and deadwood to find beetles and spiders.
- Poke your nose into long grass to see ants and grasshoppers.
- Look closely at leaves to discover caterpillars and ladybirds.
- Keep your eyes peeled after rain can you spot slugs, snails and worms.
- Lots of creepy crawlies live in trees and shrubs. Lay a piece of white cloth, such as an old sheet or pillow case, under a tree or bush and gently shake the branches. You'll be surprised how many tiny creatures fall out.

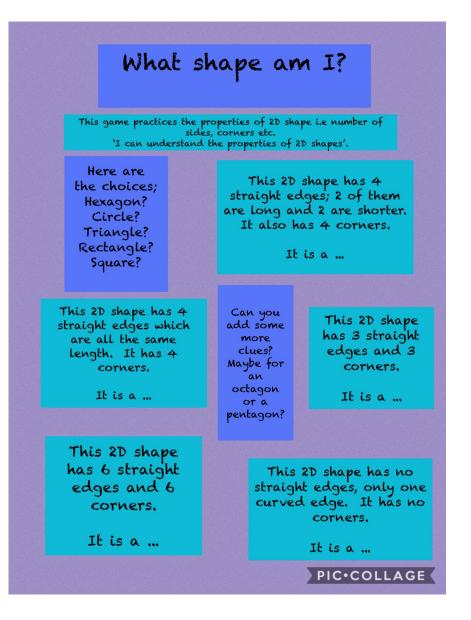
Remember – bugs are very tiny, so be careful if you pick them up and always put them back where you found them. Click on the link for a great I.D. card from the Nature Detectives, National Trust website....

https://www.woodlandtrust.org.uk/media/48349/minibeast-hunt.pdf



.....





.....

A Letters & Sounds challenge from Mrs Holloway

The alphabet

Here are just a few activities the children can carry out at home around the alphabet.

Alphabet Scavenger Hunt

Ask your child to find objects around the house that begin with each letter of the alphabet.



The alphabet

Why not use old magazines, newspapers or comics to find different letters of the alphabet? Cut and stick onto paper or make an alphabet book.

