Hello Dosbarth Wren,

There is only 1 week left until the summer holidays.

I can't wait to see you in September! Penny and I have missed you so much.

I have another book I would like to share with you. It is called **Dear Zoo**. You can watch the story on YouTube.

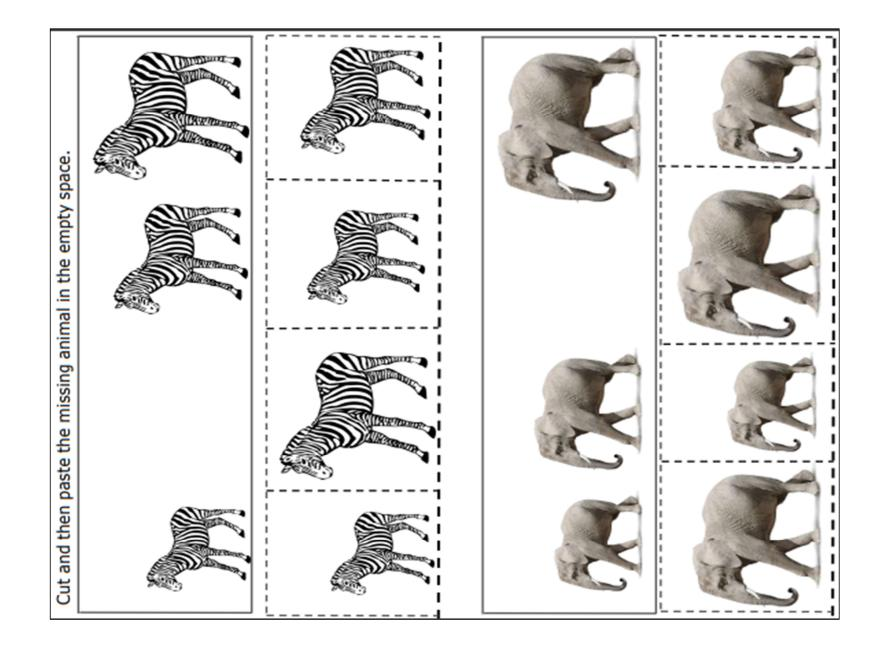
You might like this version: https://www.youtube.com/watch?v=Kzl9lyeMWto

I have included some work sheets, activities and ideas for you to do at home. I hope you enjoy the story.

I will look forward to seeing you in September!


Lots of love from,


Miss Griffiths. x

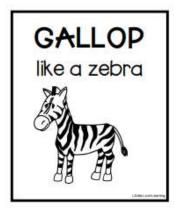



Move like an animal game.


You can cut out these cards and put them in a tub. Pick one out and move like that animal.
















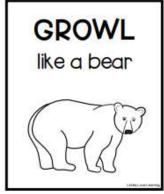
















Giraffe Number Game.

Can you can use the giraffe outline to cover your giraffe in cereal spots?

Try rolling a dice and placing that number of spots onto the giraffe.

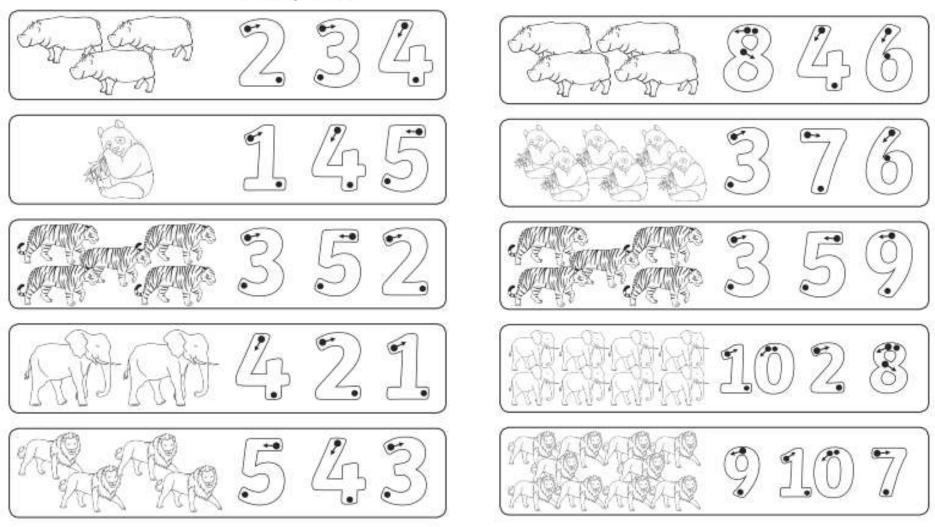
Or you could write numbers inside the giraffe and ask your child to find a specific number and place a spot onto it.

You can eat the cereal after the game!



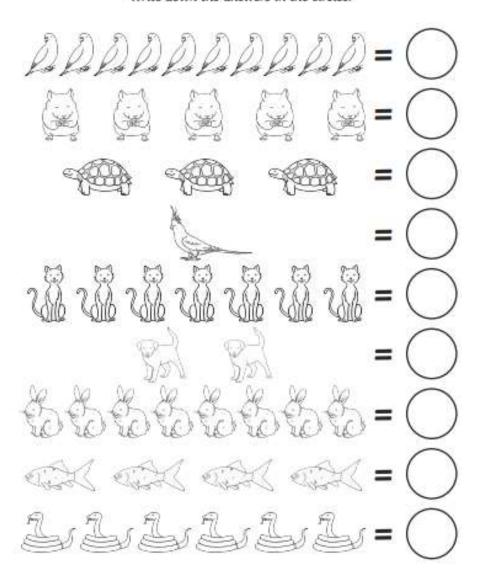
Zoo Animals Counting

Count and colour in the animals. Trace the number that shows the correct number of animals.




Pets Counting to 10

Write down the answers in the circles.

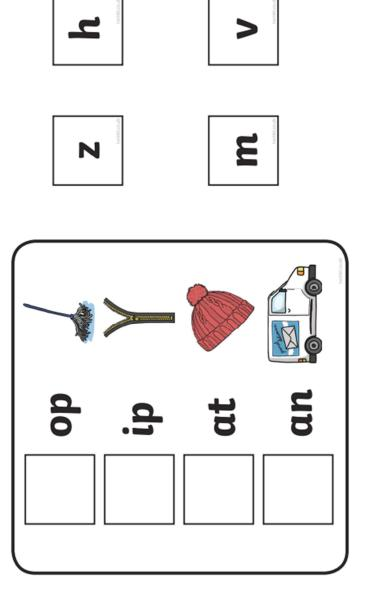


Find, Colour and Count

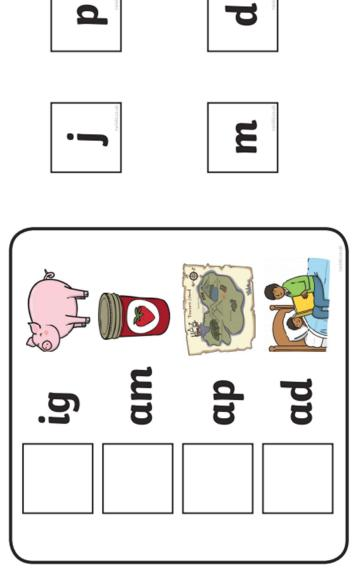
Search for the sea creatures, then colour and count them! Put your totals in boxes below.



CVC Initial Letter Matching







objects from around the house so you can practice A grown up could do this activity with different your letter formation.

CVC Words

Look

Trace

Write



oen



dod



cat



bed



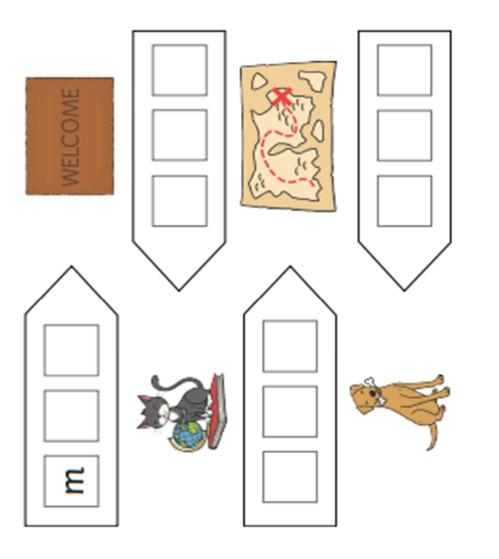
am




tap

Phase 2 CVC word Building

Cut out the letters from the burglar's bag and put them back where they belong.







Directions:

- Cut out the inside of a paper plate, leaving only the outside circle.
- Have your little ones cut out strips of yellow and orange construction paper.
- Have them glue the yellow and orange paper to the paper plate circle, creating a lion's mane.
 Make sure they give a loud ROAR!



Zoo Activities.

 Chester Zoo have some videos you can watch online: https://www.youtube.com/user/OfficialChesterZoo/videos

• Blippy visits the Zoo:

https://youtu.be/MutkoAXJcnU

• 3D animals in Google

Type in one of the animal names below on Google on your tablet or mobile device and click on 'view in 3D'.

• Play an online sorting at the Zoo game:

https://www.education.com/game/sorting-zoo/

• Play an online what's through the binoculars game:

https://grangetown.sunderland.sch.uk/docs/GPVS/Nursery/avc t-t-2548753-zoo-animals-whats-through-the-binoculars-powerpoint-game-english-english ver 1 wecompress com .mp4

• Play an online Who am I animal game:

https://youtu.be/Jc9eb1p9jxg

• Try some Cosmic Yoga zoo animal activities:

https://youtu.be/C4CaR0syf1g

Sing 'We're going to the zoo':

https://youtu.be/mzFcK2ng57I

• Sing the song of Dear Zoo:

https://youtu.be/KsHXDPxozTk